

# Renewable Agriculture and Food Systems

#### cambridge.org/raf

## **Research Paper**

Cite this article: Normandeau Bonneau M, Samson-Robert O, Fournier V, Chouinard G (2021). Commercial bumble bee (*Bombus impatiens*) hives under exclusion netting systems for apple pollination in orchards. *Renewable Agriculture and Food Systems* 36, 234–244. https://doi.org/10.1017/S1742170520000095

Received: 21 August 2019 Revised: 31 January 2020 Accepted: 1 March 2020

First published online: 20 August 2020

#### **Key words:**

Apple production; exclusion netting system; pollination

#### Authors for correspondence:

Mélanie Normandeau Bonneau, E-mail: melanie.normandeau-bonneau.1@ulaval.ca and Gérald Chouinard, E-mail: gerald. chouinard@irda.qc.ca

© The Author(s), 2020. This is an Open Access article, distributed under the terms of the Creative Commons Attribution licence (http://creativecommons.org/licenses/by/4.0/), which permits unrestricted re-use, distribution, and reproduction in any medium, provided the original work is properly cited.



# Commercial bumble bee (*Bombus impatiens*) hives under exclusion netting systems for apple pollination in orchards

Mélanie Normandeau Bonneau<sup>1</sup> , Olivier Samson-Robert<sup>1</sup>, Valérie Fournier<sup>1</sup> and Gérald Chouinard<sup>2</sup>

<sup>1</sup>Centre de recherche et innovation sur les végétaux, Université Laval, Sainte-Foy, Québec, Canada GIV 0A6 and <sup>2</sup>Institut de recherche et de développement en agroenvironnement, Saint-Bruno-de-Montarville, Québec, Canada J3V 0G7

#### **Abstract**

Exclusion netting systems are effective in various contexts and are increasingly used to control crop pests. However, factors affecting pollination management under nets are poorly known. The pollination effectiveness of commercial bumble bee hives of *Bombus impatiens* Cresson (Hymenoptera: Apidae) was studied for apple production under exclusion netting systems in a research orchard located in Quebec, Canada during 2016-2017. Sixteen single-row plots of apple trees (plot length: 18.5 m, cultivar GingerGold) were subjected to one of the following four treatments during bloom: (1) introduction of a bumble bee hive placed at the end of the row, under nets; (2) introduction of a bumble bee hive placed in the middle of the row, under nets; (3) negative control with no pollinators, under nets and (4) agronomic control with nearby bee hives (<50 m), without nets. Resulting post-harvest fruit quality (e.g., fruit weight, size, number and distribution of seeds) was evaluated, as well as correlations between bumble bee visitation rates and fruit quality parameters were evaluated. Results suggest that bumble bees provided adequate pollination under exclusion netting systems and that resulting fruit quality was equivalent to that of apple fruit conventionally pollinated by honey bees and wild bees community (bumble bees and other bees) in the orchard environment. Positioning bumble bee hives in the middle of the row provided better fruit load homogeneity in pollinated trees. Additional discussion on bumble bees as apple pollinators and on pollen distribution methods is also included.

## Introduction

Apple is among the most important fruits grown in northeastern North America, yet apple growing can be arduous due to the diversity and abundance of pests and diseases that can attack the trees and the fruit (Vincent and Roy, 1992; Vincent and Bostanian, 1998). Without applications of insecticides, more than half of the region's production would be damaged (Chouinard *et al.*, 2006). In a typical commercial orchard in Quebec, for example, over 14 pesticide applications are needed during the growing season to limit production losses (Morin and Chouinard, 2001). The broad spectrum of insecticides generally used impact a multitude of organisms that can be either damaging or beneficial to the crop (Thistlewood, 1991; Bishop *et al.*, 2000; Biddinger *et al.*, 2013). Furthermore, intensive application and repeated use of compounds containing the same active ingredient often result in natural selection of resistant individuals among pests (Grigg-McGuffin *et al.*, 2015).

Exclusion systems have been developed and used to prevent pest damage and reduce economic losses in many organic crops (Granatstein *et al.*, 2016). The structure characteristics of exclusion systems have also been adapted for fruit trees, and their effectiveness appears promising for reducing the need for insecticides, as nets provide an impenetrable barrier against harmful pests. In Quebec apple orchards, exclusion netting systems are generally installed in a row-by-row design and are closed above the base of the trunks with clips (Chouinard *et al.*, 2016, 2017). The soil is therefore excluded from the system, which prevents the development of most pests [e.g., codling moth (*Cydia pomonella*), apple maggot (*Rhagoletis pomonella*) and plum curculio (*Conotrachelus nenuphar*)] that complete their life cycle in the soil or at the base of the trunk (Agnello *et al.*, 2006). Furthermore, nets are installed before bud break to protect trees against early season pests [e.g., tarnished plant bug (*Lygus lineolaris*)]. However, while these nets exclude pests, they also prevent pollinators from reaching the flowers.

Apple trees have self-sterile flowers and require pollen from another cultivar to ensure fruit set (Ramírez and Davenport, 2013). Pollen transfer is carried out exclusively by pollinating insects, since apple pollen is too heavy to be propagated by wind (Boyle-Makowski and

Philogene, 1985). The ability of pollinators to carry out cross-pollination is paramount for apple fruit set; otherwise, fertilization and seed initiation do not take place, as the flower dries and falls without forming a fruit. In North America, honey bees (*Apis mellifera*) are the most efficient and commonly used commercial pollinator in fruit trees, including apples (Gardner and Ascher, 2006).

However, other wild bees, such as bumble bees (*Bombus* spp., Hymenoptera: Apidae), are also proving to be excellent pollinators of fruit tree orchards (Thomson and Goodell, 2001). Many studies have already demonstrated that bumble bees are an effective complementary pollinator to honey bees when introduced in various crops, resulting in higher fruit set, fruit size (i.e., diameter), yield and number of seeds per fruit (Calzoni and Speranza, 1996; Dag *et al.*, 2006; Desjardins and De Oliveira, 2006; Zisovich *et al.*, 2012; Brittain *et al.*, 2013; Garibaldi *et al.*, 2013, 2014; Mallinger and Gratton, 2015). Indeed, bumble bees' activity exceeds that of honey bees under many conditions (Garibaldi *et al.*, 2013, 2014).

Exclusion netting systems appear to represent a good alternative to insecticides and may become the norm for organic orchard management in the future (Chouinard *et al.*, 2017, 2019). Currently, nets must be opened for a few hours on 2–3 suitable days during bloom to ensure successful pollination by honey bees and adequate fruit set. This repeated, labor intensive opening–closing operation could be avoided if pollinators could be introduced in the exclusion netting system. Honey bees do not tolerate being restricted to an enclosed space such as the interior of nets (Vaissière *et al.*, 2000). However, bumble bees are commonly used for pollination in sheltered crops such as greenhouses and high tunnels (see Table IV in Velthuis and Van Doorn, 2006) and appear promising for this purpose.

The aim of the study was to test the effectiveness of commercially available Bombus impatiens in net-secluded hives for pollinating apple blossoms without having to open the nets. The first objective was to compare the value of pollination services provided by bumble bees placed under nets to that provided by pollinators (primarily honey bees and wild bees such as bumble bees and other bees) naturally present within the orchard. Based on previous studies (e.g., Boyle-Makowski and Philogene, 1985; Thomson and Goodell, 2001) that compared the pollination of bumble bee and honey bee, we hypothesized that apple trees pollinated by commercial bumble bee hives in plots under exclusion netting systems would: (1) offer a satisfactory fruit set; and (2) provide equivalent fruit quality (i.e., weight, size and number of seeds). The second objective was to compare the efficacy of bumble bees from hives under exclusion netting systems in two positions, either at the end or in the middle of the tree row. Tested hypotheses were as follows: (1) the location of hives under exclusion netting systems would not influence the quality of fruit (i.e., weight, size and number of seeds) produced by apple trees; and (2) fruit load (i.e., total number of fruit per tree) would decrease as the distance between commercial bumble bee hives and trees to be pollinated increased.

#### Materials and methods

#### Experimental setup

This 2-year study (2016–2017) was conducted in the experimental orchard of the Research and Development Institute for the Agri-environment (IRDA), located in Saint-Bruno-de-Montarville,

Quebec, Canada (45°32′35.8″N, 73°20′29.0″W). Eight adjacent rows of dwarf apple trees, cv. GingerGold on B-9 rootstock, were selected from a 3-year-old high-density plot. Each row was divided into two experimental plots (plot length: 18.5 m, tree height: 3 m) containing 14 trees each. Four treatments were compared: (1) introduction of a bumble bee hive placed at the end of the row, under nets; (2) introduction of a bumble bee hive placed in the middle of the row, under nets; (3) negative control with no pollinators, under nets and (4) agronomic control with nearby bee hives (<50 m), without nets. Treatments were applied randomly and repeated four times. Sampled trees were pre-selected in all 16 experimental plots (6–8 apple trees in 2016 and 5 in 2017).

#### Exclusion netting system

The net support structures were installed in early April 2016, based on the complete exclusion netting system described by Chouinard *et al.* (2017) in order to create a hexagonal tunnel to hold the net away from the branches (Supplementary Fig. 1). The nets, made of clear high-density polyethylene (18.5 × 9 m; mesh size: 1.90 mm × 0.95 mm; 60 g m $^{-2}$ ; 87% light transmission) (ProtekNet\*, Dubois Agrinovation, Saint-Rémi, Quebec, Canada), were installed before bloom (installation dates: May 3, 2016 and April 24, 2017). During installation, nets were carefully sealed as tightly as possible around each tree trunk to prevent insects from climbing up and penetrating the interior of the net. The nets remained set up in the plot during the entire growing season and were removed after harvest (mid-September).

#### Pollination technique

Ten commercial bumble bee hives of *B. impatiens* were purchased from Koppert Canada Limited (Natupol<sup>®</sup>, Scarborough, Ontario, Canada, https://www.koppert.ca/). Each Natupol hive contained a full colony with a queen, plus 50 workers and brood (pupae, eggs and larvae). Hives were received 5-7 days prior to expected full bloom and were equipped with feeders that provided a nectar solution. In each colony a black plastic pollen dispenser was installed in the hive (Supplementary Fig. 2). Hives were placed under nets 3 days before expected full bloom (May 18, 2016 and May 15, 2017). In addition, a white plastic board (coroplast) of the same size as the hive  $(10 \times 11 \times 8'')$  was installed on all hives as insulation and protection against harsh weather. Hives were opened and bumble bees were allowed to acclimatize to the net environment for half a day. Apple pollen from a compatible pollinizer (cv. Rome Beauty; Firman Pollen, Yakima, Washington, USA, http://www.firmanpollen.com/) was used for cross-pollination because only one cultivar was present in each experimental plot. Fresh pollen was added to the dispenser each sampling day during bloom (3 days in 2016 and 2 days in 2017). Quality testing (i.e., pollen germination tests) of stored pollen (-18°C) was performed in 2017 to ensure its viability (+75% germination) (R. Reisbick, Firman Pollen, personal communication).

#### Management

For the duration of the study, no pesticides or any other chemical management were applied, except for ground fertilizers. However, due to heavy spring rains in 2017, fungicide treatments (captan) against apple scab (*Venturia inaequalis*) needed to be applied to save the crop. In 2016, each experimental plot was manually thinned after June drop according to standard commercial

practices. However, in 2017, because of high scab incidence, no thinning was needed or performed.

#### Sampling

Sampling is divided into three categories focused on three components of pollination:

Floral visitation rate. Sampling was performed on days with suitable weather conditions, i.e., sunny, temperatures above 15°C and winds below 11 km h<sup>-1</sup> (May 21–23, 2016 and May 17–18, 2017) (Martins et al., 2015). In 2016, we counted the number of bumble bees foraging per tree over a period of 10 min. However, this sampling was modified the following year because we realized that it overestimated the counts due to bumble bees moving from tree to tree and being counted twice. Therefore, in 2017, ten bumble bee workers were visually tracked for 3 min in each plot that contained a commercial hive (for a total of 30 min of observation per plot). Observations were made from outside the plot to minimize interference yet ensure a clear view of the foraging workers (Pyke, 1978; Goulson, 2010). For each bee, the floral visitation rate (number of flowers visited per minute) was calculated by dividing the number of floral visits by the duration of the observation period (Javorek et al., 2002). A visit was considered to have occurred when the bee touched the stamens and/or the pistil of a flower. The presence or absence of a pollen load in the pollen basket was used to confirm flower pollination activity by foragers.

(1) Pollination efficacy. For this study, the pollination efficacy of bumble bees under nets was defined as the effect of pollination on (1) fruit load, (2) fruit quality and (3) seed yield. Total fruit load was assessed by evaluating the total number of flower buds in the pink stage (May 17, 2016 and May 10, 2017) and the total number of fruits in mid-June was evaluated on selected trees (6–8 apple trees in 2016 and 5 in 2017) following Amarante et al. (2008, 2011) and Sheffield (2014). Fruit quality tests were performed (September 6, 2016 and September 1, 2017) on approximately 50 marketable fruits from each experimental plot except for the negative control plot, where no fruit was produced due to the absence of pollination. Fruits were randomly selected and were evaluated for any kind of damage. According to commercial standards for fresh market quality, fruits that were either smaller than 70 mm, that presented insect damages, or that had more than 25% scab cover were removed from sampling. The quantity of fruits we were able to evaluate each year was very different given the high pressure of scab in 2017. This condition reduced the number of fruits suitable for evaluation compared to 2016. Fruits were then measured to establish weight, diameter, firmness, sugar level and total number of seeds per fruit (Iglesias and Alegre, 2006; Amarante et al., 2008, 2011; Sheffield, 2014; Garratt et al., 2014a, 2014b). Fresh weight (g) of the fruits was assessed using an electronic scale (Mettler Toledo, 0.1 g). The maximum diameter (mm) of fruits at their equator (widest point) was evaluated using an electronic vernier caliper (Mastercraft, 0.01 mm). The firmness of the fruit flesh (lb) was evaluated on two sides using a penetrometer (Fruit pressure tester FT327, 1 lb). The estimated amount of sugar (°Brix) contained in the fruits was evaluated using a refractometer (Hanna HI 96801, 0.2%). The number of seeds per fruit were counted and their distribution pattern was assigned to one of eight possible categories (A-H) of fertilized carpel according to the chart of Sheffield

- (2014) (Supplementary Fig. 3). Within 3 days of harvest, all quality measurements had been taken to prevent bias due to post-harvest maturation.
- (2) Bumble bee hive location. Distance (in m) between commercial bumble bee hives and selected trees was calculated for each plot. In fall, total yield of each of the selected trees was calculated and correlated with their location relative to the hive.

#### **Analysis**

R software version 3.4.1 GUI 1.70 El Capitan (Core Team, 2017) was used for all statistical analyses. To asses effects of bumble bee pollination on fruit quality, we analyzed response variables of fruit weight, fruit diameter and number of seeds using contrast analysis for the type of pollinator (i.e., conventional, without nets vs bumble bee hives, with nets) in a linear mixed-effects model (lmer() function) with Satterthwaite correction (Kuznetsova et al., 2016). We combine both bumble bee treatments and we average values of fruit measurements to obtain one number per repetition. The model had an explanatory variable of treatment [1: introduction of a bumble bee hive, under nets; 2: negative control with no pollinators, under nets and 3: agronomic control with nearby bee hives (<50 m), without nets] and had repetition as random effects. To assess effects of bumble bee hives on fruit quality we analyzed response variables of fruit weight, fruit diameter and number of seeds using contrast analysis for the position in the row (i.e., at the end vs in the middle) in a linear mixed-effects model (lmer () function) with Satterthwaite correction (Kuznetsova et al., 2016). We averaged values of fruit measurements to obtain one number per repetition. The model had an explanatory variable of treatment (1: introduction of a bumble bee hive placed at the end of the row and 2: introduction of a bumble bee hive placed in the middle of the row) and had repetition as random effects. We addressed the relationship between fruit weight and the total number of seeds for pollination treatment (i.e., nets vs no net) using a linear model and we compared difference between slope using an analysis of covariance controlling for pollinators. We also analyzed the effect of bumble bee pollination on the distribution of seeds in carpels according to eight categories (A–H) (Supplementary Fig. 3) using an analysis of variance with a posthoc Tukey's HSD test (glht() function) (Hothorn et al., 2008). Finally, we compared total yield per tree in relation to its distance from each bumble bee hive under exclusion nettings system (i.e., for hives located at the end of rows and at mid-row) using a generalized linear mixed-effects model (glmer() function) with a Poisson distribution (Bates et al., 2017). We decided to perform a separate analysis for each year as the sampling method and the general conditions of the experiment were different. For each analysis, significance level was set at 0.05 and we used standard error of the mean to estimate how far the sample mean is likely to be from the population mean.

#### **Results**

# Floral visitation rate

For all treatments and years combined, bumble bee workers visited on average  $12.03 \pm 6$  flowers per minute (N = 160 observations). Trees had an average of  $299 \pm 94$  bouquets of five flowers (N = 49 observations). Behavioral observations performed in spring showed that nets do not appear to interfere with bumble

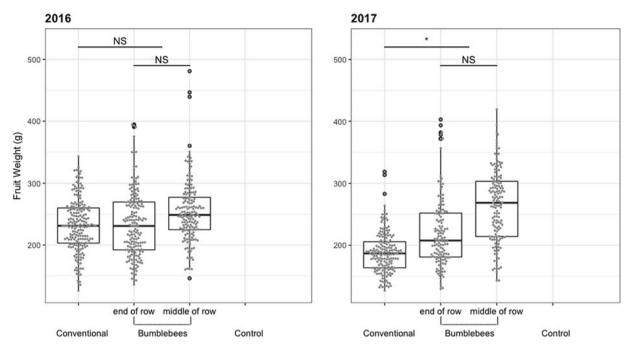


Fig. 1. Apple fruit weight (g) for each treatment for two production years (2016–2017). No data for the control plot as no fruit was produced.  $^{NS}P > 0.05$ ,  $^*P \le 0.05$ ,  $^*P \le 0.01$ . Boxes show interquartile range and the whiskers represent data outside. Gray dots added to show fruit distribution in each treatment.

bee foraging activity. Upon opening the hives, bumble bees tended to fly upward to probe the nets and find an exit. Approximately 1 h after opening, most bumble bees were observed foraging on apple blossoms. Other field observations by the research team showed that bumble bee workers under nets spend about  $15\pm5$  min foraging before returning to their hive (N=40 observations). Field observations showed that bumble bees experienced no difficulty in flying inside the netted environment or between trees. Bumble bees were often seen flying along the wire placed at the top of the net (Supplementary Fig. 3) and using it as a guideline to circulate from one end of the row to the other instead of flying between tree branches.

#### Pollination efficacy

Bumble bees under nets provided equivalent (2016) or greater (2017) fruit quality than bees in the orchard environment (Figs. 1–3). In 2016, sampled fruits weighed  $248 \pm 11$  g and measured  $82 \pm 1$  mm on average when pollinated by bumble bees, compared to  $232 \pm 12$  g and  $80 \pm 1$  mm under conventional pollination. However, fruit weight  $(t_{(2.965)} = -1.356, P = 0.269)$  and size  $(t_{(2.984)} = -1.011, P = 0.387)$  did not differ statistically in 2016 (Figs. 1 and 2). In 2017, despite the incidence of apple scab, sampled fruits weighed  $235 \pm 17 \,\mathrm{g}$  and measured  $78 \pm 2$ mm on average with bumble bee pollination, compared to 188  $\pm$  8 g and 73  $\pm$  1 mm for conventionally pollinated fruit (Figs. 1 and 2). However, fruits produced via conventional pollination were statistically smaller (weight:  $t_{(2.971)} = -3.879$ , P = 0.031 and size:  $t_{(2.967)} = -3.33$ , P = 0.045). For both years, bumble bee pollination produced a significantly lower number of seeds  $(t_{(3.09)} =$ 4.08, P = 0.025,  $t_{(30.768)} = 5.637$ ,  $P = 3.55 \times 10^{-06}$ ) than experimental plots pollinated by honey bees and wild bees community (bumble bees and other bees) in the orchard environment (Fig. 3). On average, treatment pollinated with bumble bee had  $71 \pm 6\%$  fruits with more than five seeds compared to  $89 \pm 7\%$ 

for treatment pollinated with conventional pollination. For both years, fruit weight increased slightly with the number of seeds per fruit (Fig. 4). In 2016, the correlation between fruit weight and number of seeds was stronger for fruits produced under nets ( $R^2 = 11.6$ ) than fruits produced following conventional pollination ( $R^2 = 3.9$ ). A similar pattern was observed in 2017 for fruits produced under nets ( $R^2 = 3.3$ ) but not for conventional pollination ( $R^2 = 0.008$ ). However, our results show that there is no significant difference between pollinators, for both years (2016:  $F_{(1,5398)} = 2.4334$ , P = 0.1194; 2017:  $F_{(1,9125)} = 3.3898$ , P =0.066269) (Fig. 4). Overall, we did not observe any effect of the seed distribution patterns (Supplementary Fig. 3) on fruit weight in 2016 ( $F_{(5,188)} = 0.4492$ , P = 0.8135) and 2017 ( $F_{(6,166)} = 2.0622$ , P = 0.06029) for conventional pollination. However, we did observe a difference in fruit weight in 2016 ( $F_{(6,329)} = 2.5449$ , P = 0.02013) but not in 2017 ( $F_{(6,267)} = 1.1129$ , P = 0.355) for bumble bee pollination (Fig. 5). Categories A and B, which represent well pollinated fruit, were more abundant in all treatments  $(F_{(6.970)} = 2.1703, P = 0.04365)$ . Also, seeds were more evenly distributed with conventional pollination, while bumble bee pollination resulted in more fruit irregularities (C, D, E and G categories). Overall, there was slightly more asymmetric fruits in treatment pollinated with bumble bee  $(58 \pm 5\%)$  compared to conventional pollination ( $48 \pm 8\%$ ).

#### Bumble bee hive location

In general, hives placed in the middle of the row resulted in a greater fruit load per tree (Figs. 6 and 7). In 2016, fruit load was more evenly distributed along the row when the hive was placed in the middle ( $R^2 = 0.2$ , P = 0.131), while it decreased significantly along the row when the hive was placed at either extremity, as it was higher near the hive and lower at the opposite edge ( $R^2 = 11.3$ , P < 0.001). In 2017, fruit load was also slightly more uniform when the hive was in the middle of the row

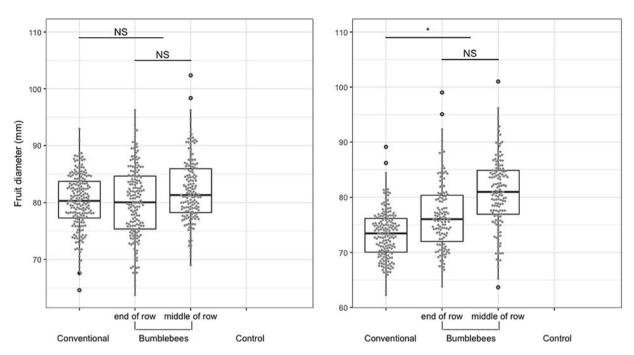


Fig. 2. Apple fruit diameter (mm) for each treatment for two production years (2016–2017). No data for the control plot as no fruit was produced.  $^{NS}P > 0.05$ ,  $^*P \le 0.05$ ,  $^{**}P \le 0.01$ ,  $^{***}P \le 0.001$ . Boxes show interquartile range and the whiskers represent data outside. Gray dots added to show fruit distribution in each treatment.

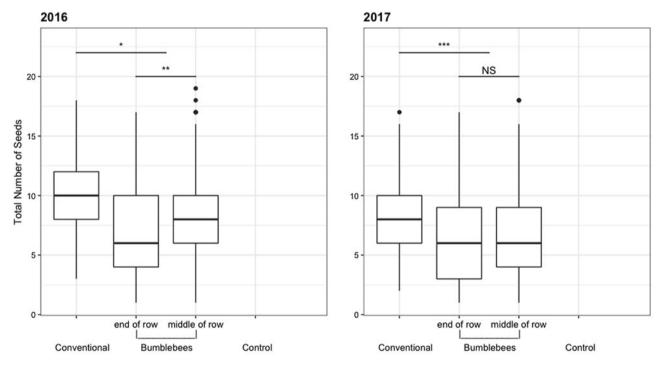


Fig. 3. Total number of seeds per fruit for each treatment for two production years (2016–2017). No data for the control plot as no fruit was produced.  $^{NS}P > 0.05$ ,  $^{*}P \le 0.05$ ,  $^{**}P \le 0.01$ ,  $^{***}P \le 0.001$ . Boxes show interquartile range and the whiskers represent data outside.

 $(R^2=5.7,\ P=0.697)$  compared to when the hive was at the end  $(R^2=10.7,\ P=0.205)$  (Fig. 6). Overall, fruit load per tree was higher in 2017 (18 ± 3 fruit per tree) than in 2016 (15 ± 1 fruit per tree) ( $F_{(1)}=39.482,\ P=8.248\times10^{-09}$ ) (Fig. 7). On average, in 2016, fruits weighed 234.6 ± 9 g and measured 80.1 ± 1 mm when hives were placed at the end of the row, vs 261 ± 13 g and

 $83.0 \pm 2$  mm when hives were placed mid-row. In 2017, fruits weighed  $220 \pm 9$  g and measured  $77 \pm 1$  mm, on average, when hives were placed at the end of the row and  $251 \pm 24$  g and  $80 \pm 2$  mm when hives were placed mid-row. For both years, results showed that both within-row hive positions provided equivalent fruit quality (Figs. 1–3). No significant differences were found

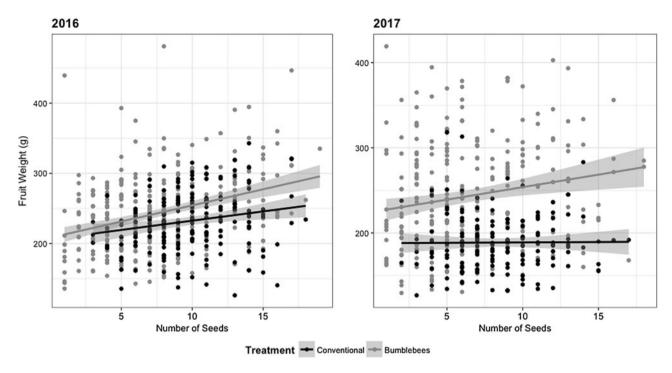


Fig. 4. Apple fruit weight (g) vs the number of seeds per fruit for two production years (2016-2017). Confidence interval (CI) = 95%.

for either weight (2016:  $t_{(2.726)} = -1.98$ , P = 0.151; 2017:  $t_{(3.043)} = -1.873$ , P = 0.156) or size (2016:  $t_{(2.72)} = -1.891$ , P = 0.164; 2017:  $t_{(3.117)} = -1.747$ , P = 0.176) (Figs. 1 and 2). The number of seeds was significantly higher in 2016 ( $t_{(14.685)} = -3.114$ , P = 0.00726) when the hives were placed mid-row, but not in 2017 ( $t_{(2.852)} = -0.261$ , P = 0.812) (Fig. 3).

#### **Discussion**

The main objective of this study was to test the effectiveness of the bumble bee *B. impatiens* Cresson (Hymenoptera: Apidae) in commercial hives for pollinating apple blossoms under exclusion netting systems without requiring the nets to be opened. Our results showed that bumble bees were efficient pollinators under these conditions and provided a substantial yield of marketable apples.

Our observations confirmed that bumble bees were attracted to apple blossoms and were not negatively affected by their constrained environment. They demonstrated good mobility throughout the netted space and between apple trees in bloom. Moreover, our observations showed that workers undertook frequent and rapid flights when visiting flowers. Even though time spent on flowers varied among individuals, workers were able to visit an average of 12 flowers per minute under nets, which is similar to the rate found in a natural environment (ten flowers per minute; Jacob-Remacle, 1989).

First, our results show that no fruit was produced in the negative control plot. This implies that small insects that might have overwintered on trees or been trapped in the nets at the time of their installation before bloom and even the ants activity, that were observed moving on the apple trees, was not important enough to allow pollination. Many studies assessed that total limitation of insect pollination result in no fruit yield (Finta, 2004). Our results showed that the duration of pollination of flowers by insects is important and that it can strongly affect the fruit set of apples.

As hypothesized, we found that bumble bees provided sufficient pollination services which allows adequate yield and fruit quality and that it was equivalent to conventional pollination provided by honey bees and wild bees community. Apple trees pollinated by bumble bees were characterized by fruits of greater weight and size as well as a satisfactory amount of fertilized seed, resulting in a good commercial value. It has been demonstrated that the weight and size of fruit and the number of seeds they contain are directly proportional to pollen load (Mann, 1943; Visser and Verhaegh, 1987; Winsor et al., 1987). This is especially important for cultivated plants, particularly auto-sterile species, for which successful pollination is usually a critical step for ensuring fruit yield. Because bumble bees are larger in size and covered with dense body hair, they can carry heavier pollen loads (Goulson, 2010). It has been shown that bumble bees can deposit more pollen per visit as they make more frequent contact with stigma when visiting flowers than honey bees and are more effective at pollination fruit trees such as apple and pear (Park et al., 2016; Thomson and Goodell, 2001; Matins et al., 2015). Apple flowers need a sufficient amount of pollen to be fertilize but fruit set is usually enhanced if massive quantities of pollen is provided even though only ten pollen grains from another variety is required to set a full complement of seeds (Way, 1978). According to Dogterom et al. (2000) and Javorek et al. (2002), B. impatiens deposits more pollen grains on average, as a single bumble bee visit is equivalent to three to four visits by A. mellifera. Despite the fact that pollen load was not studied in this research, our results support this, since experimental plots pollinated by bumble bees displayed overall better fruit quality.

Because commercial apple production depends on the success of cross-pollination, it is important to validate the ability of pollinators to cross-pollinate. For pollination success and to prevent early fruit fall and fruit asymmetry (Brault *et al.*, 1994; Sheffield, 2014), six to seven seeds per fruit must be fertilized by a sufficient number of pollen grains (Way, 1978). Our results suggest that

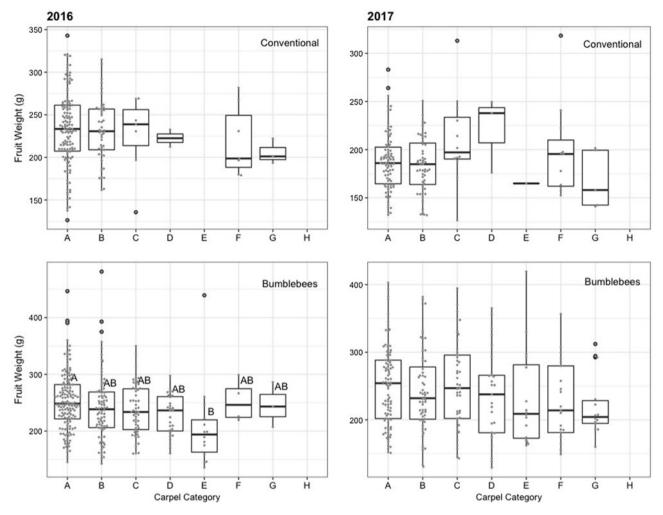


Fig. 5. Apple fruit weight (g) vs carpel category (A–H) in each treatment for two production years (2016–2017). Refer to the chart of Sheffield (2014) (Supplementary Fig. 3). Boxes sharing the same letters are not significantly different. Boxes show interquartile range and the whiskers represent data outside. Gray dots added to show number of seeds per carpel category.

pollination by bumble bee hives under nets is equivalent to conventional pollination, in terms of seed yield. Our results also indicate that fruit pollinated by bumble bees had an adequate number of seeds (71% fruits with more than five seeds). Fruits containing five or more seeds are generally more resistant to bruising, larger, more uniform and display a longer shelf life than those with fewer seeds (Way, 1978).

Although we did not detect any major problems in flower fertilization, we did observe some limitations inherent in bumble bee pollination under nets. For instance, although our results revealed that fruits produced by bumble bee pollination were overall wellpollinated, they also presented more irregularities in seed distributions (C, D, E and G categories more present) and slightly more asymmetric fruits (58%). Bumble bee workers also tended to forage for more than 15 min per trip within the nets before returning to the hive and stocking up on fresh pollen from the pollinizer that was available only at the entrance of the hive. This illustrates the potential impediment to cross-pollination in plantations where a single cultivar is present under exclusion netting systems, since the chances of ovary fertilization (pollen incompatibility) are greatly reduced when pollen comes from the same cultivar (Janick et al., 1996). Unfertilized apple flowers almost always dry up and drop off without setting fruit (Way, 1978), as was observed during both years of the study. To avoid this situation, a sufficiently abundant source of pollen must be available under the net and come into contact with bumble bees for them to cross-pollinate effectively during flower receptivity. The first idea can be to provide pollen directly at the exit of the hive, through hives inserts or pollen dispensers. In this way, workers pass into the receptacle and coat themselves with pollen which can be transferred from one flower to another. Many studies have tested and described these tools in honey bee (A. mellifera) hives but didn't give a consensus on the effectiveness of this method (Legge, 1976). However, several studies have demonstrated the effectiveness of bumble bee as a biological control agents that can disseminated fungicides in a culture (Kovach et al., 2000; Kevan et al., 2003; Maccagnani et al., 2005; Smith et al., 2012; Reeh et al., 2014). Even though we had a pollen dispenser in the hive, the poor seed set and the fruit asymmetry may suggest lots of self-pollen being delivered by bumble bees as they have many flower visits before returning to hive to stock on fresh pollen. More research should be carried out on the development of pollen dispenser for commercial use. The best solution to solve the problem for the time being, is to plant crabapples or different apple cultivars as pollinizers under nets alongside the apple cultivar crop (Williams, 1967, 1970; Way and Paek, 1976; Paek, 1977;

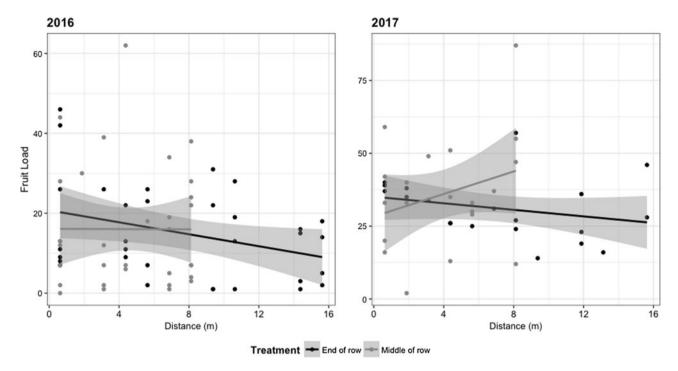


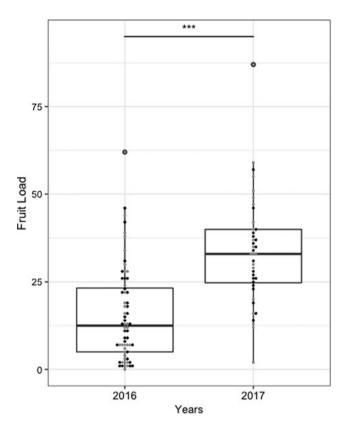
Fig. 6. Fruit load (i.e., total number of fruits per tree) vs distance (m) for the two locations of commercial bumble bee hives under nets for two production years (2016–2017). CI = 95%.

Church *et al.*, 1983; Williams and Church, 1983; Gothard, 1994). Crabapples are suggested as companion species, as they are reported to produce numerous pollen-rich flowers that allow commercial apple cultivars to set fruit (Delaplane *et al.*, 2000). This method is very effective, much more convenient and species-specific recommendations are available for ideal pollinizer trees.

In our project, seed set is the only measured outcome that is directly affected by pollination. As mentioned before, full seed set is often correlated with higher yield, symmetry and marketability but is not a direct result of pollination set. To confirm the effects of the bumble bee pollinated treatment, it would have been important to add an open net treatment with conventional pollination. With the current design, we cannot assure that the yield effects are attributed to the pollination, especially since they are decoupled from the seed set. The experiment was conducted using the cultivar GingerGold, which is very productive (40-50 t ha<sup>-1</sup>) and produces relatively uniform, large fruits (diameter: 70-80 mm). Because this cultivar is relatively new on the market, it is difficult to know if it responded well in the context of our experiment. For example, the high variation observed in fruit size and number of seeds per fruit could be a characteristic of the cultivar itself (some can form up to 18 seeds) (Hancock et al., 2008) or may be evidence of a more serious over-pollination problem (i.e., too many visits). As there is a negative relationship between bee visits and fruit size (higher rates of bee visits produce smaller fruits), over-pollination can have serious consequences for growers as fruit trees produce more, but smaller, fruits with a reduced market value (Proebsting and Mills, 1981; Proebsting, 1990; Schneider et al., 2002). Some studies have also mentioned breakage of flowers and fruit abortions and deformations following over-pollination in greenhouse crops such as peppers, tomatoes and strawberries (e.g., Velthuis and Van Doorn, 2006). The high rate of visitation of flowers by foragers strongly damage the pollinating parts of flowers or bring a high concentration of pollen which cause pollen tubes to compete for available nutrient between each other to the extent that most pollen tubes fail to reach the ovule. Observing the effect of over-pollination caused by bumble bees under net on a well-known conventional cultivar would be needed to better assess and interpret these tendencies.

As expected, the position of the bumble bee hive along the row did not influence fruit quality (i.e., weight, size or number of seeds) but did affect fruit load. Pollination quality under nets was also influenced by the distance between hives and trees, as the fruit load per tree tended to decrease with distance from the hive. Overall, when placed in the middle of the row, commercial hives allowed a more uniform fruit load per tree across each plot, as it seemed to be easier for bumble bee workers to move from one end of the net to the other as they traveled back and forth to the hive more frequently. Under natural conditions, foragers tend to focus their search on the areas surrounding their nest, within a radius of 1-2 km (Pesson and Louveaux, 1984) but this foraging distance has not yet been calculated for domesticated B. impatiens. As observed in our study, bumble bees were able to fly easily throughout the net and between trees, often using the wire placed at the top of the net as a guideline. Our results suggest that this behavior allowed a better flow inside the net and contributed to a more uniform fruit load across the plot.

Finally, from an economic point of view, it does not cost more to use bumble bee hives rather than honey bee hives during the pollination period. For 3 weeks, per hectare, it will cost roughly \$400 CDN for four commercial bee hives with bumble bees containing 800–1000 workers, compared with \$450 CDN for three honey bee hives with more than 30,000 workers. However, commercial bumble bee hives have a lifespan of 6–8 weeks and, after the apple bloom, can be install in a floral strip or in a later flowering crop such as raspberries or blueberries while bee hives are only rented for the duration of flowering. Foragers from commercial bumble bee hives will continue to gather crops and flowers over a



**Fig. 7.** Fruit load (i.e., number of fruits per tree) for each year. Boxes show interquartile range and the whiskers represent data outside. Black (conventional) and gray (bumble bees) dots added to show number of fruits per tree.

radius of more than 1 km. In addition, in the fall, the future queens will nest in this same area and increase the populations of wild bumble bees for the following year. This is a significant asset considering the drop in wild bumble bee populations (Colla *et al.*, 2012).

#### Conclusion

Overall, our study demonstrated that bumble bees are effective pollinators for apple production under exclusion netting systems. In general, bumble bee workers were very active on apple flowers and did not show signs of net disturbance. The quantity and quality of fruits produced by apple trees pollinated by bumble bees were equivalent to the yield from trees conventionally pollinated by honey bees. Developing pollen dispensers that could be included in commercial hives would allow bumble bee workers easy access to compatible pollen and increase cross-pollination success. We found no difference between the two hive positions in terms of resulting fruit quality, but hives placed in the middle of a net plot offered more homogeneity in fruit load along the row. This position is thus recommended for use with commercial bumble bee hives under exclusion netting systems in commercial orchards. Our results are promising for fruit growers who wish to adopt this strategy. However, more studies are needed to assess efficacy of bumble bee pollination. With growing consumer demand for pesticide-free tree fruit crops, it is expected that exclusion netting systems will increasingly be used on a larger scale in fruit growing regions.

**Supplementary material.** The supplementary material for this article can be found at https://doi.org/10.1017/S1742170520000095

Acknowledgements. The authors thank the following individuals for their involvement in field and/or lab work during the study: Francine Pelletier, Jonathan Veilleux and Mikael Larose from the Integrated Fruit Production laboratory team of the Research and Development Institute for the Agri-environment (IRDA) and student interns, volunteers and colleagues at Laval University; Frédérique Beaulieu, Catherine Bolduc, Phanie Bonneau, Sandrine Corriveau, Charlotte Farley-Legault, Mathieu Gauvin, Sara Gervais, Marianne Lamontagne-Drolet, Romain LeGléau, Frédéric McCune, Élizabeth Ménard, Stéphanie Patenaude, Olivier Samson-Robert and Charles Sasseville. The authors are also grateful to their suppliers: Thierry Chouffot from Koppert Canada Limited, Brad Moore and Ryan Reisbick from Firman Pollen Inc. as well as Dubois Agrinovation. Finally, the authors thank Madeleine Chagnon and Ève-Catherine Desjardins for their constructive comments on an earlier version of this manuscript.

**Author contributions.** Research was designed by M. Normandeau-Bonneau and G. Chouinard. Sampling and data analyses were conducted by M. Normandeau-Bonneau. M. N. Bonneau, O. Samson-Robert, G. Chouinard and V. Fournier wrote and edited the manuscript.

**Financial support.** This research was funded by grants from the Agri-innovation (AAC) (#AIP-CL02-12-B.11.40) and Innov'Action (MAPAQ) (#IA113067) programs to G. Chouinard.

#### References

Agnello A, Chouinard G, Firlej A, Turechek W, Vanoosthuyse F and Vincent C (2006) Tree Fruit Field Guide to Insect, Mite, and Disease Pests and Natural Enemies of Eastern North America. NY: NRAES. 238 p.

Amarante CVTD, Steffens CA, Mafra ÁL and Albuquerque JA (2008) Yield and fruit quality of apple from conventional and organic production systems. Pesquisa Agropecuária Brasileira 43, 333–340. doi: http://dx.doi.org/ 10.1590/S0100-204X2008000300007.

Amarante CVTD, Steffens CA and Argenta LC (2011) Yield and fruit quality of 'Gala' and 'Fuji' apple trees protected by white anti-hail net. Scientia Horticulturae 129, 79–85. doi: http://dx.doi.org/10.1016/j.scienta.2011.03.010.

Bates D, Maechler M, Bolke B and Walker S (2017) lme4: Linear Mixed-Effects Models using 'Eigen' and S4. R package version 1.1-13. Available at https://CRAN.R-project.org/package=lme4.

Biddinger DJ, Robertson JL, Mullin C, Frazier J, Ashcraft SA, Rajotte EG, Joshi NK and Vaughn M (2013) Comparative toxicities and synergism of apple orchard pesticides to *Apis mellifera* (L.) and *Osmia cornifrons* (Radoszkowski). *PLoS One* 8, e72587. doi: http://dx.doi.org/10.1371/journal.pone.0072587.

Bishop CA, Collins B, Mineau P, Burgess NM, Read WF and Risley C (2000) Reproduction of cavity-nesting birds in pesticide-sprayed apple orchards in southern Ontario, Canada, 1988-1994. *Environmental Toxicology and Chemistry* 19, 588-599. doi: http://dx.doi.org/10.1002/etc.5620190310.

Boyle-Makowski RMD and Philogene BJR (1985) Pollinator activity and abiotic factors in an apple orchard. *The Canadian Entomologist* 117, 1509–1521. doi: http://dx.doi.org/10.4039/Ent1171509-12.

Brault AM, de Oliveira D and Marceau J (1994) L'abeille domestique et le pommier au Québec; mise à fruits et qualité des pommes. L'apiculture et la pollinisation: un partenariat qui porte fruit. Québec : Ministere de l'Agriculture, des Pêcheries et de l'Alimentation, pp. 32–41.

Brittain C, Williams N, Kremen C and Klein AM (2013) Synergistic effects of non-Apis bees and honey bees for pollination services. *Proceedings of the Royal Society of London B: Biological Sciences* 280 (1724), 20122767. doi: http://dx.doi.org/10.1098/rspb.2012.2767.

Calzoni G.L. and Speranza A. (1996) Pear and plum pollination: Honey bees, bumble bees of both? *Acta Horticulturae* (423), 83–90. doi: http://dx.doi.org/10.17660/ActaHortic.1996.423.10.

Chouinard G, Philion V and Cormier D (2006) Le Réseau-pommier du Québec/The Quebec Apple Network. *Phytoprotection* 87, 107–114.

Chouinard G, Firlej A and Cormier D (2016) Going beyond sprays and killing agents: exclusion, sterilization and disruption for insect pest control in pome and stone fruit orchards. *Scientia Horticulturae* **208**, 13–27. doi: http://dx.doi.org/10.1016/j.scienta.2016.03.014.

- Chouinard G, Veilleux J, Pelletier F, Larose M, Philion V and Cormier D (2017) Impact of exclusion netting row covers on arthropod presence and crop damage to 'Honeycrisp' apple trees in North America: a five-year study. *Crop Protection* **98**, 248–254. doi: http://dx.doi.org/10.1016/j.cro-pro.2017.04.008.
- Chouinard G, Veilleux J, Pelletier F, Larose M, Philion V, Joubert V and Cormier D (2019) Impact of exclusion netting row covers on 'Honeycrisp' apple trees grown under Northeastern North American conditions: effects on photosynthesis and fruit quality. *Insects* 10 (7), 214. doi: http://dx.doi.org/10.3390/insects10070214.
- Church RM, Williams RR and Andrews L (1983) Comparison of flowering dates and pollen released characteristics of several dessert and ornamental *Malus* cultivars. *Journal of Horticultural Science* **58**, 349–353.
- Colla SR, Gadallah F, Richardson L, Wagner D and Gall L (2012) Assessing declines of North American bumble bees (*Bombus* spp.) using museum specimens. *Biodiversity and Conservation* 21, 3585–3595. doi: http://dx.doi.org/ 10.1007/s10531-012-0383-2.
- Core Team (2017) R: A language and environment for statistical computing. R Foundation for Statistical Computing, Vienna, Austria. Available at https:// www.R-project.org/.
- Cormier D, Veilleux J and Firlej A (2015) Exclusion net to control spotted wing Drosophila in blueberry fields. IOBC-WPRS Bulletin 109, 181–184.
- Dag A, Zipori I and Pleser Y (2006) Using bumble bees to improve almond pollination by the honey bee. *Journal of Apicultural Research* 45, 215–216. doi: http://dx.doi.org/10.1080/00218839.2006.11101350.
- Delaplane KS, Mayer DR and Mayer DF (2000) Crop Pollination by Bees. New York, Oxon: CABI Publishing. 344 p.
- Desjardins Ève-Catherine and De Oliveira Domingos (2006) Commercial Bumble Bee Bombus impatiens (Hymenoptera: Apidae) as a Pollinator in Lowbush Blueberry (Ericale: Ericaceae) Fields. *Journal of Economic Entomology* 99(2), 443–449. doi: http://dx.doi.org/10.1093/jee/99.2.443.
- **Dogterom MH, Winston ML and Mukai A** (2000) Effect of pollen load size and source (self, outcross) on seed and fruit production in highbush blueberry cv. 'Bluecrop' (*Vaccinium corymbosum*; Ericaceae). *American Journal of Botany* **87**, 1584–1591. doi: http://dx.doi.org/10.2307/2656734.
- Finta K (2004) Insect Pollination of Apple Orchards. Hungary, University of West Hungary, Faculty of Agricultural and Food Science. 47 p.
- Gardner KE and Ascher JS (2006) Notes on the native bee pollinators in New York apple orchards. *Journal of the New York Entomological Society* 114, 86–91. doi: http://dx.doi.org/10.1664/0028-7199(2006)114[86:NOTNBP] 2.0.CO:2.
- Garibaldi LA, Steffan-Dewenter I, Winfree R, Aizen MA, Bommarco R, Cunningham SA, Kremen C, Carvalheiro LG, Harder LD, Afik O, Bartomeus I, Benjamin F, Boreux V, Cariveau D, Chacoff NP, Dudenhöffer JH, Freitas BM, Ghazoul J, Greenleaf S, Hipólito J, Holzschuh A, Howlett B, Isaacs R, Javorek SK, Kennedy CM, Krewenka K, Krishnan S, Mandelik Y, Mayfield MM, Motzke I, Munyuli T, Nault BA, Otieno M, Petersen J, Pisanty G, Potts SG, Rader R, Ricketts TH, Rundlöf M, Seymour CL, Schüepp C, Szentgyörgyi H, Taki H, Tscharntke T, Vergara CH, Viana BF, Wanger TC, Westphal C, Williams N and Kleijn AM (2013) Wild pollinators enhance fruit set of crops regardless of honey bee abundance. Science (New York, N.Y.) 339, 1608–1611. doi: http://dx.doi.org/10.1126/science.1230200.
- Garibaldi LA, Carvalheiro LG, Leonhardt SD, Aizen MA, Blaauw BR, Isaacs R, Kuhlmann M, Kleijn D, Kleijn AM, Kremen C, Morandin L, Scheper J and Winfree R (2014) From research to action: enhancing crop yield through wild pollinators. Frontiers in Ecology and the Environment 12, 439–447. doi: http://dx.doi.org/10.1890/130330.
- Garratt MPD, Truslove CL, Coston DJ, Evans RL, Moss ED, Dodson C, Jenner N, Biesmeijer JC and Potts SG (2014a) Pollination deficits in UK apple orchards. *Journal of Pollination Ecology* 12, 9–14. doi: http://dx.doi.org/10.26786/1920-7603%282014%298.
- Garratt MPD, Breeze TD, Jenner N, Polce C, Biesmeijer JC and Potts SG (2014b) Avoiding a bad apple: insect pollination enhances fruit quality and economic value. *Agriculture, Ecosystems & Environment* **184**, 34–40. doi: http://dx.doi.org/10.1016/j.agee.2013.10.032.

- Goodell K and Thomson JD (1997) Comparisons of pollen removal and deposition by honey bees and bumble bees visiting apple. *Acta Horticulturae* **437**, 103–107. doi: http://dx.doi.org/10.17660/ActaHortic.1997.437.8.
- Gothard J (1994) The use of crab apples as pollinizers in apple production. International Ornamental Crabapple Society Bulletin 8, 3–8.
- Goulson D (2010) Bumble Bees: Behaviour, Ecology, and Conservation. Oxford, Oxford University Press on Demand. 336 p.
- Granatstein D, Kirby E, Ostenson H and Willer H (2016) Global situation for organic tree fruits. Scientia Horticulturae 208, 3–12. doi: http://dx.doi. org/10.1016/j.scienta.2015.12.008.
- Grigg-McGuffin K, Scott IM, Bellerose S, Chouinard G, Cormier D and Scott-Dupree C (2015) Susceptibility in field populations of codling moth, *Cydia pomonella* (L.) (Lepidoptera: Tortricidae), in Ontario and Quebec apple orchards to a selection of insecticides. *Pest Management Science* 71, 234–242. doi: http://dx.doi.org/10.1002/ps.3787.
- Hancock JF, Luby JJ, Brown SK and Lobos GA (2008) Apples. In Hancock JF
  Temperate Fruit Crop Breeding: Germplasm to Genomics. [Format électronique]. Michigan, USA, Springer. 456 p.
- **Hothorn T, Bretz F and Westfall P** (2008) Simultaneous inference in general parametric models. *Biometrical Journal* **50**, 346–363. doi: http://dx.doi.org/10.1002/bimj.200810425.
- **Iglesias I and Alegre S** (2006) The effect of anti-hail nets on fruit protection, radiation, temperature, quality and profitability of 'Mondial Gala' apples. *Journal of Applied Horticulture* **8**, 91–100.
- Jacob-Remacle A (1989) Comportement de butinage de l'abeille domestique et des abeilles sauvages dans des vergers de pommiers en Belgique. Apidologie 20, 271–285. doi: http://dx.doi.org/10.1051/apido:19890401.
- Janick J, Cummins JN, Brown SK and Hemmat M (1996) Apples. In Janick J and Moore JN Fruit Breeding Vol. 1: Tree and Tropical Fruits [Format électronique]. New York, USA: John Wiley & Sons. 632 p.
- Javorek SK, Mackenzie KE and Vander Kloet SP (2002) Comparative pollination effectiveness among bees (Hymenoptera: Apoidea) on lowbush blueberry (Ericaceae: Vaccinium angustifolium). Annals of the Entomological Society of America 95, 345–351. doi: http://dx.doi.org/10.1603/0013-8746 (2002)095[0345:CPEABH]2.0.CO;2.
- Kevan PG, Al-mazra'awi MS, Sutton JC, Tam L, Boland G, Broadbent B, Thomson SV and Brewer GJ (2003) Using Pollinators to Deliver Biological Control Agents Against Crop Pests. In Downer R, Mueninghoff J, Volgas G (eds), Pesticide Formulations and Delivery Systems: Meeting the Challenges of the Current Crop Protection Industry. Conshohocken, PA: ASTM International, pp. 148–153. http://dx.doi.org/10.1520/STP1430-EB.
- Kovach J, Petzoldt R and Harman GE (2000) Use of honey bees and bumble bees to disseminate *Trichoderma harzianum* 1295-22 to strawberries for *Botrytis* control. *Biological Control* 18, 235-242. doi: http://dx.doi.org/10. 1006/bcon.2000.0839.
- Kuznetsova A, Brockhoff PB and Christensen RHB (2016) lmerTest: Tests in Linear Mixed Effects Models. R package version 2.0-33. Available at https://CRAN.R-project.org/package=lmerTest.
- Legge AP (1976) Hive inserts and pollen dispensers for tree fruits. Bee World 57, 159–167. doi: http://dx.doi.org/10.1080/0005772X.1976.11097620.
- Maccagnani B, Mocioni M, Ladurner E, Gullino ML and Maini S (2005) Investigation of hive-mounted devices for the dissemination of microbiological preparations by *Bombus terrestris*. *Bulletin of Insectology* **58**, 3–8.
- Mallinger RE and Gratton C (2015) Species richness of wild bees, but not the use of managed honey bees, increases fruit set of a pollinator-dependent crop. *Journal of Applied Ecology* **52**, 323–330. doi: http://dx.doi.org/10.1111/1365-2664.12377.
- Mann LK (1943) Fruit shape of watermelon as affected by placement of pollen on stigma. *Botanical Gazette* 105, 257–262. doi: http://dx.doi.org/10.1086/ 335215
- Martins KT, Gonzalez A and Lechowicz MJ (2015) Pollination services are mediated by bee functional diversity and landscape context. *Agriculture, Ecosystems & Environment* 200, 12–20. doi: http://dx.doi.org/10.1016/j.agee.2014.10.018.
- Martins Kyle T., Gonzalez Andrew and Lechowicz Martin J. (2015) Pollination services are mediated by bee functional diversity and landscape

- context. Agriculture, Ecosystems & Environment 200, 12–20. doi: http://dx.doi.org/10.1016/j.agee.2014.10.018.
- Michener CD (1974) The Social Behavior of the Bees: a comparative study. Cambridge: Harvard University Press, 404 p.
- Morin Y and Chouinard G (2001) Guide de gestion intégrée des ennemis du pommier [Format électronique]. Québec, Canada: Centre de référence en agriculture et agro-alimentaire du Québec (CRAAQ).
- Paek SG (1977) Evaluation of Ornamental Malus Species and Cultivars as Pollinators for Single Cultivar Commercial Apple Orchards (Thesis) Cornell University. 83 p.
- Park Mia G., Raguso Robert A., Losey John E and Danforth Bryan N. (2016) Per-visit pollinator performance and regional importance of wild Bombus and Andrena (Melandrena) compared to the managed honey bee in New York apple orchards. Apidologie 47(2), 145–160. doi: http://dx.doi.org/10.1007/s13592-015-0383-9.
- **Pesson P and Louveaux J** (1984) *Pollinisation et production végétale.* Paris: Institut National de la Recherche Agronomique. 663 p.
- Proebsting EL (1990) The interaction between fruit size and yield in sweet cherry. Fruit Varieties Journal 44, 169–172.
- Proebsting EL and Mills HH (1981) Effects of season and crop load on maturity characteristics of 'Bing' cherry [varieties]. *Journal American Society for Horticultural Science* 106, 144–146.
- Pyke GH (1978) Optimal foraging: movement patterns of bumble bees between inflorescences. *Theoretical Population Biology* 13, 72–98. doi: http://dx.doi.org/10.1016/0040-5809(78)90036-9.
- Ramírez F and Davenport TL (2013) Apple pollination: a review. Scientia Horticulturae 162, 188–203. doi: http://dx.doi.org/10.1016/j.scienta.2013.08.007.
- Reeh KW, Hillier NK and Cutler GC (2014) Potential of bumble bees as biovectors of *Clonostachys rosea* for *Botrytis* Blight management in lowbush blueberry. *Journal of Pest Science* 87, 543–550. doi: http://dx.doi.org/10.1007/s10340-014-0565-7.
- Schneider D, Stern RA, Eisikowitch D and Goldway M (2002) The relationship between floral structure and honey bee pollination efficiency in 'Jonathan' and 'Topred' apple. *Journal of Horticultural Science and Biotechnology* 77, 48–51. doi: http://dx.doi.org/10.1080/14620316.2002.11511455.
- Sheffield CS (2014) Pollination, seed set and fruit quality in apple: studies with *Osmia lignaria* (Hymenoptera: Megachilidae) in the Annapolis Valley, Nova Scotia, Canada. *Journal of Pollination Ecology* 12, 120–128. doi: http://dx.doi.org/10.26786/1920-7603%282014%2911.
- Smith BJ, Sampson BJ and Walter M (2012) Efficacy of bumble bee disseminated biological control agents for control of *Botrytis* Blossom blight of rabbiteye blueberry. *International Journal of Fruit Science* 12, 156–168. doi: http://dx.doi.org/10.1080/15538362.2011.619359.

- Thistlewood HMA (1991) A survey of predatory mites in Ontario apple orchards with diverse pesticide programs. *The Canadian Entomologist* **123**, 1163–1174. doi: http://dx.doi.org/10.4039/Ent1231163-6.
- Thomson JD and Goodell K (2001) Pollen removal and deposition by honey bee and bumble bee visitors to apple and almond flowers. *Journal of Applied Ecology* **38**, 1032–1044. doi: http://dx.doi.org/10.1046/j.1365-2664.2001. 00657.x.
- Vaissière BE (2000) Incidence des filets paragrêle sur les abeilles et la pollinisation des pommiers. L'arboriculture fruitière. 544 p..
- Velthuis HH and Van Doorn A (2006) A century of advances in bumble bee domestication and the economic and environmental aspects of its commercialization for pollination. *Apidologie* 37, 421–451. doi: http://dx.doi.org/10. 1051/apido:2006019.
- Vincent C and Bostanian NJ (1998) La protection des vergers de pommiers au Québec: état de la question. *Le Naturaliste Canadien* 15, 261–276.
- Vincent C and Roy M (1992) Entomological limits to biological control programs in Quebec apple orchards. Acta Phytopathologica and Entomologica Hungarica 27, 649–657.
- Visser T and Verhaegh JJ (1987) The dependence of fruit and seed set of pear and apple on the number of styles pollinated. *Gartenbauwissenschaft* 52, 13–16.
- Way R (1978) Pollination and Fruit set of Fruit Crops. Geneva, New York: Department of Horticultural Sciences. New York State Agricultural Experiment Station, 76 p.
- Way RD and Paek SG (1976) Pollination arrangements in new apple plantings. N.Y. State Agri. Exp. Sta. (Geneva) Special Report No. 3.
- Williams RR (1967) A pollinator system for the single variety Cox's Orange Pippin orchard. Long Ashton Res. Sta. Report 1966, 112–114.
- Williams RR (1970) Factors affecting pollination in fruit trees. In Luckwill LC and Cutting CV (eds), *Physiology of Tree Crop*. New York and London: Academic Press, 193–208. 382 p.
- Williams RR and Church RM (1983) Growth and flowering of ornamental *Malus* pollinators in apple orchards. *Journal of Horticultural Science* 58, 337–342. doi: http://dx.doi.org/10.1080/00221589.1983.11515127.
- Winsor JA, Davis LE and Stephenson AG (1987) The relation between pollen load and fruit maturation and the effect of pollen load on offspring vigour in *Cucurbita pepo. American Naturalist* **129**, 643–656. doi: http://dx.doi.org/10.1086/284664.
- Zisovich AH, Goldway M, Schneider D, Steinberg S, Stern E and Stern RA (2012) Adding bumble bees (*Bombus terrestris* L., Hymenoptera: Apidae) to pear orchards increases seed number per fruit, fruit set, fruit size and yield. *The Journal of Horticultural Science and Biotechnology* 87, 353–359. doi: http://dx.doi.org/10.1080/14620316.2012.11512876.