Assessing the success of the first cheetah reintroduction in Malawi

OLIVIA SIEVERT, JULIEN FATTEBERT, KELLY MARNEWICK and ALISON LESLIE

Abstract In an effort to restore parts of their historical geographical range, and in recognition of their ability to restore ecosystem functioning and of the financial benefits they can provide through ecotourism, large carnivores have been reintroduced in many protected areas from which they were previously extirpated. Similar to dispersing animals, translocated individuals often undertake long-distance exploratory movements before establishing home ranges. Post-release monitoring of reintroduced carnivores is common, but the mechanisms of population establishment are rarely examined, limiting our understanding of reintroduction success. We monitored survival and post-release movements of seven cheetahs Acinonyx jubatus reintroduced to Liwonde National Park, Malawi, to evaluate early population establishment. Exploratory phases post-release lasted 29-174 days. Duration of pre-release holding periods in the boma had no significant effect on daily distance moved. Males travelled significantly farther and established home ranges later than females. All cheetahs showed release site fidelity and all females birthed their first litter within 4 months of release. Within 2 years of reintroduction, the newly established population consisted of 14 cheetahs, with demographic attributes similar to those recorded in the source populations. Based on individual settlement, survival and reproduction rates, we deemed this reintroduction successful in re-establishing a breeding population of cheetahs in Liwonde. Our findings suggest the drivers of settlement and population establishment for reintroduced cheetahs are complex, highlighting the importance of assessing and reporting post-release monitoring data.

OLIVIA SIEVERT*† (Corresponding author, © orcid.org/0000-0003-3091-7592, olivia.sievert@gmail.com) and ALISON LESLIE (© orcid.org/0000-0003-1683-0474) Stellenbosch University Department of Conservation Ecology and Entomology, Private Bag X1, Matieland 7602, South Africa

JULIEN FATTEBERT‡ (orcid.org/0000-0001-5510-6804) Wyoming Cooperative Fish and Wildlife Research Unit, Department of Zoology and Physiology, University of Wyoming, Laramie, USA

Kelly Marnewick (orcid.org/0000-0001-8463-4307) Tshwane University of Technology Department of Nature Conservation, Pretoria, South Africa

*Also at: African Parks Liwonde, Liwonde National Park, Liwonde, Malawi †Also at: Endangered Wildlife Trust, Modderfontein, Johannesburg, South Africa

‡Also at: Centre for Functional Biodiversity, School of Life Sciences, University of KwaZulu-Natal, Durban, South Africa

Received 11 June 2020. Revision requested 14 October 2020. Accepted 26 May 2021. First published online 20 May 2022. **Keywords** *Acinonyx jubatus*, dispersal, home range development, population establishment, post-release movement, settlement, space use, translocation

Introduction

Global expansion of the human population has resulted in rapid declines of biodiversity (Ceballos et al., 2020). To offset biodiversity losses, reintroductions and translocations are increasingly used to re-establish wildlife populations in areas where they were previously extirpated (Bubac et al., 2019). Large carnivores have experienced dramatic contractions of their geographical range and subsequent population declines in the past 2 centuries (Ripple et al., 2014). They are now amongst the most commonly reintroduced taxa (Seddon et al., 2005), with reintroductions aiming to recover parts of their historical ranges and restore ecosystem functions (Ripple et al., 2014; Atkins et al., 2019).

In South Africa, the historical loss of wildlife, and the potential financial value of large carnivores through ecotourism (Di Minin et al., 2013), have led to an increase in reintroductions into fenced protected areas (Hayward et al., 2007a). A managed metapopulation approach has resulted in population increases in lions Panthera leo (Ferreira & Hofmeyer, 2014), cheetahs Acinonyx jubatus (Buk et al., 2018) and African wild dogs Lycaon pictus (Davies-Mostert et al., 2015), and has provided opportunities to expand the ranges of large carnivores in various countries. Although pre-release procedures for carnivores have been refined over time to maximize success (e.g. socalled soft releases; Hayward et al., 2007a), few studies have evaluated post-reintroduction movements, settlement and their effects on the early establishment of founder populations (Hunter, 1998; Yiu et al., 2015; Briers-Louw et al., 2019).

Successful population establishment requires the settlement of a sufficient number of dispersing individuals that go on to develop a viable population based on the species' life histories (Hovestadt & Poethke, 2005). Reintroductions are essentially forced dispersals; translocated animals have to adjust to novel resources and environmental conditions (Berger-Tal & Saltz, 2014), and balance a trade-off between exploration and exploitation of their new habitat (Stamps & Swaisgood, 2007). Translocations may fail if released individuals range over large areas, do not establish individual home ranges or have low survival and reproductive rates (Armstrong & Seddon, 2007; Stamps & Swaisgood, 2007).

Therefore, careful monitoring of early post-release movements and population establishment is crucial to assess reintroduction success (Armstrong & Seddon, 2007).

Cheetahs were extirpated in Malawi by the early 1990s (Purchase & Purchase, 2007). In 2015 a public-private partnership between African Parks and the Malawi Department of National Parks and Wildlife to manage Liwonde National Park (hereafter Liwonde) made reintroductions of large carnivores possible. Liwonde was selected to be the first protected area to reintroduce cheetahs in Malawi as it was well protected and harboured an abundant prey base (7,296 small to medium-sized antelopes counted in a 2016 aerial survey; C. Reid, pers. comm., 2019) and depleted competitor populations (an estimated 25 spotted hyenas Crocuta crocuta, and initially no lions or leopards Panthera pardus; C. Reid, pers. comm., 2019). Here, we investigated the early post-release movements, settlement, survival and reproduction of seven cheetahs reintroduced to Liwonde. We expected distances of daily movements to be highest immediately after release, with a decrease over time and subsequent stability. Stabilization of daily movement distances, and movements within a gradually more confined area are indicative of home range development (Börger & Fryxell, 2012) and thus indicate settlement. We also compared survival and reproduction parameters to those of source populations to examine population establishment and early-stage reintroduction success.

Study area

We monitored post-release movements of reintroduced cheetahs in Liwonde National Park in southern Malawi (Fig. 1). The Park covers 548 km² and its boundary is fenced with a 2.4-m high fence (Bonnox, Johannesburg, South Africa) consisting of eight electric wires. Maximum temperature ranges from 28 °C in July to 40 °C in November, and mean annual rainfall is 944 mm, primarily occurring during December–March (Bhima & Dudley, 1996). In the wet season, the perennial Shire River, which runs through the Park, creates extensive lagoons and marshlands on its floodplains. Only a few pools of water remain scattered throughout the Park by September, the peak of the dry season. Dry deciduous woodland with *Colophospermum mopane* occupies the majority of the Park.

Methods

Pre-release management

A total of seven cheetahs (four males and three females; Table 1) were released in Liwonde in various combinations on four occasions during June 2017–February 2018. To ensure genetic diversity of the founder population, cheetahs

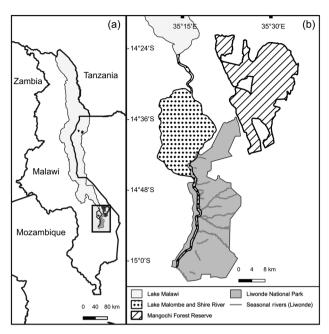


Fig. 1 (a) Location of the study area in Malawi. (b) Liwonde National Park and Mangochi Forest Reserve, and relevant water bodies.

were sourced from five protected areas in South Africa through the Endangered Wildlife Trust's Cheetah Metapopulation Project. Prior to release, three females and two males were fitted with Pinnacle LITE GPS satellite collars (465 g; Sirtrack, Hawkes Bay, New Zealand), and one male within a coalition of two related males was fitted with a VHF tracking collar (253 g; African Wildlife Tracking, Pretoria, South Africa). Collars weighed 0.4-1.3% of the animals' body weight. All individuals were kept in temporary holding enclosures (bomas; 50 × 50 m) for 23-58 days before being released into the reserve. A group of three siblings was held together in a boma, as were two non-sibling individuals, CF1 and CM1. CF1 had been orphaned and subsequently captured for relocation at a young age, and it was hoped the bonding afforded by co-housing with CM1 would facilitate reintroduction success for CF1. Once individuals no longer demonstrated stress behaviours such as pacing, they were released from the boma through coaxing with a final feed, and the gate was closed to ensure they did not return to the boma. Animals were not fed post-release.

Post-release monitoring

We tracked the cheetahs' post-release movements during June 2017–July 2019. GPS collars collected a minimum of three GPS fixes per day (at 05.00, 06.00, 12.00). Frequency of GPS fixes was increased when animals had cubs or were injured, to monitor them more closely during these periods. To assess survival, we checked physical condition at least

twice per week, locating cheetahs through VHF tracking (receiver: Communication Specialists, Orange, USA; H-Type antenna: Telonics, Mesa, USA). We supplemented these observations with opportunistic sightings. We also inspected dens within the first 2 weeks of denning to record location, litter size and cub survival. To minimize disturbance, dens were checked by a single person while the female was hunting, and we did not handle the cubs (Laurenson & Caro, 1994). To replace GPS collars before battery depletion, animals were immobilized by chemical capture and then re-fitted with VHF collars (Sirtrack, Hawkes Bay, New Zealand) modified with a long-range geolocation transmitter (LoRa; Smart Parks, Rotterdam, The Netherlands). Re-fitted collars (359 g) facilitated continued checks of physical condition and dens.

Data analysis

We analysed the first year (range 297–365 days) of post-release movements for five cheetahs. Two cheetahs (CM3 and CM4) were omitted from the analysis because of insufficient data from the VHF collars. To ensure consistent sampling across individuals, we selected the GPS fix closest to 12.00 for analysis. Although two mixed-sex groupings were released from the boma, the females separated from their groupings 2 and 19 days post-release, respectively; we therefore analysed each GPS-collared animal as a singleton adult or female with dependent cubs. We conducted all analyses in *R* 3.5.1 (R Core Team, 2018). We also compared demographic parameters to those documented within source populations of the Cheetah Metapopulation Project.

Post-release exploration We investigated initial post-release exploration by calculating daily displacement for each individual as the Euclidean distance between two successive locations in a 24-hour cycle using the *adehabitatLT* package in *R* (Calenge, 2006). We developed a linear mixed model using the *lme4* package in *R* (Bates et al., 2015), to assess drivers of post-release exploration. Variables included in the model were sex, age at translocation, duration of the pre-release holding period in Liwonde, and days since release. We included individual identity as a random intercept.

Settlement For the first year post-release, we calculated progressive home ranges for each of the five cheetahs, to determine the duration of exploratory behaviour and time of settlement (Weise et al., 2015a). We defined progressive home ranges as the minimum convex polygon around GPS fixes over a moving window shifting continuously by 1 day. Because of collar failure, we used a moving window of 11 days for the calculation of a minimum convex polygon

based on a minimum of five GPS fixes. We used 100% minimum convex polygons as they include potential exploratory forays of interest. We also calculated the net squared displacement between each location and the first location collected post-release to determine site fidelity and settlement (Börger & Fryxell, 2012). We visually assessed the progressive minimum convex polygon and net squared displacement curves to identify when patterns of space use stabilized, indicative of individuals having settled, similar to natal dispersers (Fattebert et al., 2015; Weise et al., 2015a,b).

Results

Post-release exploration

Males moved longer daily distances (3.6 \pm SD 3.3 km, n = 2) than females (1.2 \pm SD 1.2 km, n = 3; β_{male} = 2.5, 95% CI = 1.99–3.14, P < 0.001; Fig. 2). Older individuals moved shorter daily distances than younger ones (β_{age} = -0.008, 95% CI = -0.015-0.002, P = 0.01), and cheetahs moved shorter distances as more time elapsed post-release (β_{time} = -0.005, 95% CI = -0.006-0.004, P < 0.001). Duration of pre-release holding periods did not significantly affect daily movements post-release (Table 2).

Settlement

Reintroduced GPS-collared cheetahs (n=5) developed home ranges and settled on average $103 \pm SD$ 68 days post-release (range 29-174 days). The three females developed home ranges within 3 months post-release ($55 \pm SD$ 23 days; 29-73 days; Figs 3 & 4). Before the estimated start of the denning period, both CF1 and CF2 demonstrated a period of early settlement prior to the final settlement phase between 23-44 and 34-55 days post-release, respectively. Males settled 174 days post-release (Figs 3 & 4), after initial extensive exploratory movements (Fig. 2).

Survival and reproduction

Four of the five GPS-collared cheetahs survived their first year post-release. CF3 was killed in a wire snare 307 days post-release, and CM4 and CM3 were recorded missing 85 and 152 days post-release, respectively. All three females gave birth to their first litter after home range development $131\pm SD$ 7 days post-release (range 123-138 days). Four birthing events were recorded over the 2-year monitoring period. Dens were located within $2.2\pm SD$ 0.5 km (n = 4) of the boma. Denning lasted $55\pm SD$ 1 days (53-56 days; n = 4 litters). Mean litter size was $4\pm SD$ 1.4 cubs (range 3-6; n = 4), which was consistent with mean litter sizes recorded in source populations (4.3-3.3 cubs; Table 3). All litters reached the age of emergence from the den, but cub mortality was

Table 1 Biological and translocation details of the seven cheetahs *Acinonyx jubatus* reintroduced into Liwonde National Park, Malawi, over four reintroduction events during 2017–2018.

ID code	Sex ¹	Estimated age at release (months)	Pre-release holding period (days)	Release date	Collar type	GPS fix success rate ² (%)	Distance (km) ³	Origin ⁴	Social grouping upon release
CF1	F	23	31	12 June 2017	GPS	97.2	2,140	Mountain Zebra NP	Artificially bonded with CM1
CF2	F	26	32	13 June 2017	GPS	Unknown ⁵	2,252	Amakhala GR	Single female
CF3	F	22	58	7 Feb. 2018	GPS	95.0	1,105	SanWild WS	Sibling group with CM3, CM4
CM1	M	24	31	12 June 2017	GPS	54.9	1,450	Phinda Private GR	Artificially bonded with CF1
CM2	M	78	23	5 June 2017	GPS	66.3	1,277	Welgevonden GR	Single male
CM3	M	22	58	7 Feb. 2018	VHF	N/A	1,105	SanWild WS	Sibling group with CM4, CF3
CM4	M	22	58	7 Feb. 2018	None	N/A	1,105	SanWild WS	Sibling group with CM3, CF3

¹F, female; M, male.

highest during the first 6 months, with an overall cub survival of 60%. Of the four recorded litters, six offspring from two litters reached independence, all three offspring of CF3 died following the death of their mother, and one litter with six offspring was still dependent at the time of writing (cubs < 12 months old; Table 3). At the end of the 2-year monitoring period the population consisted of one adult male, two adult females, four subadult males, two subadult females and six dependent cubs.

Discussion

Although post-release monitoring is common, analyses of individual settlement and population establishment are rare. This limits our understanding of early post-release movements, the strategies animals use to settle into novel environments, and ultimately reintroduction success (Armstrong & Seddon, 2007). We determined individual settlement post-reintroduction using two methods based on movement and home ranging patterns. We also assessed individual survival and reproduction to assess population establishment and reintroduction success. In Liwonde, reintroduced male cheetahs displayed more extensive exploratory movements than females. Settlement occurred sooner for females than males, with all females developing home ranges before denning and giving birth. All females reproduced within the first few months of release. An overall success rate of 57% was recorded (80% for GPS-collared animals) based on individuals that settled in the reserve, survived at

least 1 year, and reproduced (females). Population demographic parameters were similar to those of the source populations, also indicating successful establishment. We therefore deem this reintroduction successful in establishing a breeding population of cheetahs, with anecdotal evidence of second-generation reproduction in 2020 (OS, pers. obs., 2020).

Holding periods

Longer holding periods are thought to decrease post-release movements, thereby increasing survival (Fritts et al., 2001; Hayward et al., 2007b). They are also important in preventing diseases from spreading, facilitating the formation of social groups and, where applicable, exposing individuals to electrified fences (Hunter, 1998). Holding period duration, however, had no significant effect on post-release movements in Liwonde, congruent with the findings of Weise et al. (2015a). Studies of translocated leopards (Weise et al., 2015b) and tigers *Panthera tigris* (Sarkar et al., 2016) also found that the success of releases without a holding period was comparable to that of releases with a holding period.

Time to settlement

Time to settlement in our study was similar to that of translocated cheetahs in Namibia, which settled after 13–190 days post-release (Weise et al., 2015a). Males took significantly longer to develop home ranges than females, and their exact time of settlement was more difficult to determine.

²Per cent of successful fixes of the number of attempted fixes.

³Euclidian distance from origin to release location.

⁴GR, Game Reserve; NP, National Park; WS, Wildlife Sanctuary. All origin locations are in South Africa.

⁵Damage to collar prevented the download of data.

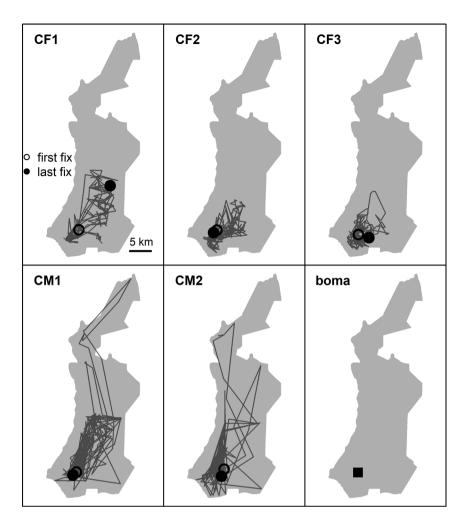


Fig. 2 First year post-release movements of female (CF) and male (CM) cheetahs *Acinonyx jubatus* reintroduced into Liwonde National Park (shaded area), Malawi, during 2017–2018, and the location of their release site (boma). Only the five individuals fitted with GPS collars are represented.

However, robust inference about such inter-sexual differences is limited by the inherently small sample size of reintroductions. Both males in our study settled and exhibited

Table 2 Fixed-effect β coefficients, associated standard errors (SE) and 95% confidence intervals (95% CI) of a linear mixed model investigating factors affecting daily distance moved post-release of five cheetahs reintroduced into Liwonde National Park, Malawi, during 2017–2018. The model was fitted with individual identity as a random intercept. Coefficients for which the 95% CI does not overlap zero are deemed significant.

Variable	β	SE	Lower 95% CI	Upper 95% CI	P
Intercept	2.564	0.293	1.990	3.137	< 0.001*
Sex (male) ¹	2.475	0.160	2.163	2.788	< 0.001*
Age at translocation	-0.008	0.003	-0.015	-0.002	0.01*
Duration in boma	-0.008	0.006	-0.020	0.003	0.16
Days since release	-0.005	0.001	-0.006	-0.004	< 0.001*

¹Female was the reference category.

spatial strategies described in free-roaming populations (Melzheimer et al., 2018). CM2 was found to scent-mark often and had a limited, predictable range that overlapped with those of all females, indicating territoriality. In contrast, CM1 travelled across a large area and displayed the occasional foray, which is probably representative of so-called male floating behaviour and subsequent displacement by a territorial male (CM2).

Females exhibited similar levels of net squared displacement pre- and post-denning, but their 11-day home range contracted post-denning, indicative of localized movements that progressively shifted. This also indicates that net squared displacement curves alone are not the best representation of spatial or settlement behaviour for females with dependent cubs. Considering a gestation period of 90–95 days (Bissett & Bernard, 2011), all three females released into Liwonde conceived within the first 2 months post-release. This time frame was similar to a female translocated to Pilanesberg National Park, South Africa (Power et al., 2019), and sooner than for females translocated into protected areas in Namibia (>3 months; Weise et al., 2015a). Whereas CF1 and CF2 settled after conceiving, CF3 developed a home range prior to conceiving, suggesting

^{*}Variables with significant influence.

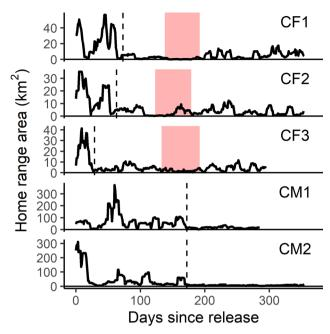


Fig. 3 Home range areas derived from progressive 11-day 100% minimum convex polygons for the first year post-release of female (CF) and male (CM) cheetahs reintroduced to Liwonde National Park, Malawi, during 2017–2018. Shaded bands indicate the known denning periods for females. Dashed line indicates time of settlement for each individual. Note different scale of y-axes between individuals.

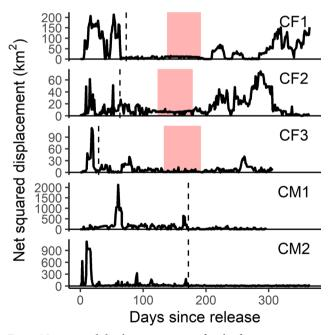


Fig. 4 Net squared displacement curves for the first year post-release of female (CF) and male (CM) cheetahs reintroduced to Liwonde National Park, Malawi, during 2017–2018. Shaded bands indicate the known denning periods for females. Y-axis is representative of the square of the Euclidean distance between each location and the known original location; therefore, a return to zero represents a return to the release site. Dashed line indicates time of settlement for each individual. Note different scale of y-axes between individuals.

that pregnancy may not influence settlement behaviour in all females.

Habitat and competition

In Liwonde, external factors, rather than pre-release management, probably influenced post-release movements and ultimately reintroduction success. Habitat heterogeneity limits kleptoparasitism, enables flexibility in hunting strategies and favours adult and cub survival (Durant, 1998; Rostro-Garcia et al., 2015; Gigliotti et al., 2020a). Translocated cheetahs exhibit wide ranging post-release movements in search of familiar or more suitable habitat conditions (Weise et al., 2015a). Liwonde's mixed habitat structure, low density of competitors and abundant prey base provided suitable habitat, including den sites, and probably reduced post-release exploration and positively influenced breeding and settlement for females. Considering the distance of dens to the release site $(2.2 \pm SD \text{ o.5 km})$, presence of suitable habitat near the release site probably influenced post-release exploration and time to reproduction for females. Rapid breeding post-release further indicates the influence of suitable environmental conditions on female settlement (Weise et al., 2015a).

Conversely, males displayed extensive post-release movements. Male cheetahs exhibit two forms of spatial behavioural patterns: territoriality or floating (Melzheimer et al., 2018). It is possible that reintroduction initiated floating behaviour as released males investigated Liwonde for conspecifics, only switching to territorial behaviour and settlement when no resident territory holders were found. Males approached the perimeter fence on numerous occasions during post-release exploration. The fence probably reduced the area available for post-release exploration, which may have influenced time to settlement. In open systems, it has been suggested that males should be released first to prevent extensive exploration, and females should remain in a holding boma as a so-called anchor (Boast et al., 2018). However, our findings suggest that post-release movements and reintroduction success of male cheetahs were strongly influenced by natural and physical barriers of the Park, as well as the lack of resident territorial males.

Survival and mortality

Cheetahs generally exhibit lower survival rates during the first year post-release than other large African carnivores (Hayward et al., 2007a; Fontúrbel & Simonetti, 2011). Survival in Liwonde 1 year post-release was 80%, which is higher than the average for felid translocations (39 \pm SE 6%; Fontúrbel & Simonetti, 2011), higher than in a population hard-released into unfenced protected areas in Namibia (67%; Weise et al., 2015a), and similar to releases in some South

Table 3 Mean demographic parameters for cheetahs in Liwonde National Park and various South African (SA) reserves in the Cheetah Metapopulation Project (Bissett & Bernard, 2011), Pilanesberg National Park (Power et al., 2019) and Mun-Ya-Wana Conservancy (Gigliotti et al., 2020b). Sample sizes are the number of times each event was recorded (i.e. number of litters or number of females). For interbirth interval, the first sample size is for the number of intervals, and the second is the number of females.

Variable	Liwonde National Park	SA Reserves (with lions; $n = 4$)	SA Reserves (no lions; n = 3)	Pilanesberg National Park, SA	Mun-Ya-Wana Conservancy, SA
Age at first reproduction (months)	27.7 (n = 3)	26.9 (n = 8)	28.2 (n = 5)		28.1 (n = 14)
Interbirth interval (months)	17.7 (n = 1;1)	18.6 (n = 7;3)	17.0 (n = 5;4)	17.0-18.0 (n = 1;3)	19.4 (n = 19;1)
Litter size (number of cubs at emergence)	4.0 (n = 4)	3.8 (n = 26)	4.6 (n = 11)	4.0 (n = 3)	3.3 (n = 61)
Litter size (number of cubs at independence) ¹	2.0 (n = 3)	2.9 (n = 17)	4.7 (n = 7)	2.0 (n = 3)	
Age of independence of cubs (months)	15.6 $(n = 2)$	18.8 $(n = 8)$	14.9 $(n = 4)$	16.2 (n = 2)	16.7 (n = 14)
% cub survival to independence	60 (n = 3)			50 (n = 3)	42 (n = 61)

Some litters were still dependent on their mothers at the end of these studies, therefore the litter numbers at independence may be fewer than at emergence.

African fenced reserves (84%; Marnewick et al., 2009). Even with the loss of CM3 and CM4 (57%), survival in Liwonde was higher than in Matusadona National Park, Zimbabwe (36%; Purchase & Vhurumuku, 2005). In addition, cub survival in Liwonde (60%) was higher than that recorded in the South African source population (42–50%; Table 3).

Notably, we recorded no mortalities caused by lions, although lions were reintroduced to Liwonde only 107-354 days after the cheetahs. Lions are a major cause of mortality for cheetahs (Buk et al., 2018; Gigliotti et al., 2020), and it has been recommended that cheetahs intended for release into areas with resident lions have prior knowledge of lions (Hayward et al., 2007b). The fact that 57% (n=4) of the cheetahs were sourced from reserves with resident lions may have contributed to them successfully adapting their behaviour in the presence of lions. Ongoing analyses of habitat use before and after lion reintroduction should provide further insights on this particular aspect.

Reintroduction assessment and perspectives

Reintroduction success can be viewed on three scales: an individual's settlement, the establishment of a population and overall population persistence (Armstrong & Seddon, 2007). If post-release movements and mortality are low, individuals will settle sooner, allowing the population to establish from a small number of founders (e.g. Hayward et al., 2007a; Briers-Louw et al., 2019). The reintroduction of cheetahs into Liwonde was considered successful in establishing a breeding population, with five individuals developing home ranges and all females breeding. The fact that founder populations in most large carnivore reintroductions are small (Breitenmoser et al., 2001) emphasizes the importance of analysing post-release monitoring data, which will facilitate the comparison across multiple case studies and varying factors over time.

Successful establishment is not a guarantee for population persistence. Populations monitored by the Cheetah Metapopulation Project that did not persist in the long term were extirpated, on average, 8.4 years after reintroduction (Buk et al., 2018). Park management must therefore consider long-term population monitoring to establish persistence, and address factors that may cause extirpation of this small population, which is inherently susceptible to stochastic events such as disease outbreaks (Davidson-Phillips et al., 2019). Also, the death of CF3 in an old wire snare set for bushmeat hunting demonstrates that although Liwonde's law enforcement rangers removed > 27,000 snares in the 2 years prior to this reintroduction, snaring remains a problem.

Given the geographical isolation of Liwonde's cheetahs, and the small founder population, inbreeding depression is a significant risk (Frankham, 2010; Naude et al., 2020). Supplementation of Liwonde's current population with unrelated individuals is strongly recommended, to mimic natural immigration (Ferreira & Hofmeyr, 2014) and ensure the long-term genetic diversification of the population (Gustafson et al., 2017). This could include individuals from the more recent reintroduction of unrelated cheetahs to Majete Wildlife Reserve, Malawi, through the development of a managed metapopulation node in Malawi.

Conclusion

As the conservation value of protected areas in Malawi has been declining over recent decades because of lack of funding, high levels of poaching and anthropogenic encroachment, certain protected areas in Malawi are now shifting towards fenced systems. This approach aims to curtail off-take of natural resources and edge effect pressures caused by the activities of surrounding communities, thereby opening opportunities for species reintroductions (Packer et al., 2013). We recommend that future reintroduction

projects follow the IUCN guidelines on post-release monitoring (IUCN, 1998), to ascertain the outcome of the reintroduction.

In this study, we documented the initial success of the first reintroduction of cheetahs in Malawi based on individual movement tracking to determine settlement in the reserve, survival and reproduction rates. We determined that a pre-release holding period > 23 days had no effect on post-release movements and suggest that suitable habitat structure and the lack of competitors influenced settlement. We also suspect that fencing contributed to settlement by confining some individuals within the limit of the reintroduction site, despite extensive early exploratory movement, and prevented their dispersal and possibly lowered the risk of mortality in an inhospitable matrix. The success of the reintroduction of cheetahs in Liwonde is therefore not only encouraging for the continued re-establishment of cheetahs across fenced systems in Malawi, but also for the future of range expansion projects across the continent.

Acknowledgements We thank the staff of Liwonde National Park for their assistance during this study, and Endangered Wildlife Trust for providing guidance post-release. This study was funded by African Parks Liwonde.

Author contributions Study design: OS, AL, KM; fieldwork: OS; data analysis: OS, JF; writing: all authors.

Conflicts of interest None.

Ethical standards This research abided by the *Oryx* guidelines on ethical standards. Fieldwork was conducted with the relevant clearance from African Parks Liwonde. Movements of cheetahs were conducted with relevant CITES permits (permit no.: 175828; 0000062; 0000079). Ethical clearance for third-party data users was obtained through Stellenbosch University (reference no.: ACU-2018-8311). All intellectual property rights were within the legal requirements of Malawi and monitoring of reintroduced cheetahs was conducted following the IUCN Guidelines for Reintroductions and other Conservation Translocations (IUCN, 1998).

References

- Armstrong, D.P. & Seddon, P.J. (2007) Directions in reintroduction biology. *Trends in Ecology and Evolution*, 23, 20–25.
- ATKINS, J.L., LONG, A.R., PANSU, J., DASKIN, J.H., POTTER, A.J., STALMANS, M.E. et al. (2019) Cascading impacts of large-carnivore extirpation in an African ecosystem. *Science*, 364, 173–177.
- BATES, D., MAECHLER, M., BOLKER, B. & WALKER, S. (2015) Fitting linear mixed-effects models using *lme4. Journal of Statistical Software*, 67, 1.
- Berger-Tal, O. & Saltz, D. (2014) Using the movement patterns of reintroduced animals to improve reintroduction success. *Current Zoology*, 60, 515–526.
- BHIMA, R. & DUDLEY, C.O. (1996) Observation on two introduced black rhinos in Liwonde National Park, Malawi. *Pachyderm*, 21, 46–54.
- BISSETT, C. & BERNARD, R.T.F. (2011) Demography of cheetahs in fenced reserves in South Africa: implications for conservation. *South African Journal of Wildlife Research*, 41, 181–191.

- BOAST, L.K., CHELYSHEVA, E.V., VAN DER MERWE, V., SCHMIDT-KÜNTZEL, A., WALKER, E.H., CILLIERS, D. et al. (2018) Cheetah translocation and reintroduction programs: past, present, and future. In *Cheetahs: Biology and Conservation* (ed. P. Nyhus), pp. 275–289. Elsevier Inc., Amsterdam, The Netherlands.
- BORGER, L. & FRYXELL, J. (2012) Quantifying individual differences in dispersal using net squared displacement. In *Dispersal Ecology and Evolution* (eds J. Clobert, M. Baguette, T.G. Benton & J.M. Bullock), pp. 222–230. Oxford University Press, Oxford, UK.
- Breitenmoser, U., Breitenmoser-Wursten, C., Carbyn, L.N. & Funk, S.M. (2001) Assessment of carnivore reintroductions. In *Carnivore Conservation* (eds J.L. Gittleman, S.M. Funk, D. Macdonald & R.K. Wayne), pp. 241–281. Cambridge University Press, Cambridge, UK.
- Briers-Louw, W.D., Verschueren, S. & Leslie, A.J. (2019) Big cats return to Majete Wildlife Reserve, Malawi: evaluating reintroduction success. *African Journal of Wildlife Research*, 49, 34–50.
- Bubac, C.M., Johnson, A.C., Fox, J.A. & Cullingham, C.I. (2019) Conservation translocations and post-release monitoring: identifying trends in failures, biases, and challenges from around the world. *Biological Conservation*, 238, 108239.
- Buk, K.G., van der Merwe, V.C., Marnewick, K. & Funston, P.J. (2018) Conservation of severely fragmented populations: lessons from the transformation of uncoordinated reintroductions of cheetahs (*Acinonyx jubatus*) into a managed metapopulation with self-sustained growth. *Journal of Biodiversity and Conservation*, 27, 3393–3423.
- Calenge, C. (2006) The package adehabitat for the *R* software: tool for the analysis of space and habitat use by animals. *Ecological Modelling*, 197, 516–519.
- CEBALLOS, G., EHRLICH, P.R. & RAVEN, P.H. (2020) Vertebrates on the brink as indicators of biological annihilation and the sixth mass extinction. *Proceedings of the National Academy of Sciences of the United States of America*, 117, 13596–13602.
- Davidson-Phillips, S., Davidson-Phillips, P., Canning, G., Schroder, B., Swart, J. & Burger, A. (2019) Canine distemper virus management in lions (*Panthera leo*) on Welgevonden Game Reserve. *African Journal of Wildlife Research*, 49, 155–166.
- DAVIES-MOSTERT, H.T., MILLS, M.G.L. & MACDONALD, D.W. (2015)
 The demography and dynamics of an expanding, managed African wild dog metapopulation. *African Journal of Wildlife Research*, 45, 258–273.
- DI MININ, E., FRASER, I., SLOTOW, R. & MACMILLAN, D.C. (2013) Understanding heterogeneous preference of tourists for big game species: implications for conservation and management. *Animal Conservation*, 16, 249–258.
- Durant, S.M. (1998) Competition refuges and coexistence: an example from Serengeti carnivores. *Journal of Animal Ecology*, 67, 370–386.
- Fattebert, J., Robinson, H.S., Balme, G., Slotow, R. & Hunter, L. (2015) Structural habitat predicts functional dispersal habitat of a large carnivore: how leopards change spots. *Ecological Applications*, 25, 1911–1921.
- Ferreira, S.M. & Hofmeyr, M. (2014) Managing charismatic carnivores in small areas: large felids in South Africa. South African Journal of Wildlife Research, 44, 32–42.
- FONTURBEL, F.R. & SIMONETTI, J.A. (2011) Translocations and human–carnivore conflicts: problem solving or problem creating? *Wildlife Biology*, 17, 217–224.
- Frankham, R. (2010) Inbreeding in the wild really does matter. *Heredity*, 104, 124–124.
- FRITTS, S.H., MACK, C.M., SMITH, D.W., MURPHY, K.M., PHILLIPS, M.K., JIMENEZ, M.D. et al. (2001) Outcomes of hard and soft releases of reintroduced wolves in central Idaho and the greater

- Yellowstone area. In Large Mammal Restoration. Ecological and Sociological Challenges in the 21st Century (eds D. Maehr, R.F. Noss & J.L. Larkin), pp. 125–148. Island Press, Washington, DC, USA.
- GIGLIOTTI, C.L., SLOTOW, R., HUNTER, L.T.B., FATTEBERT, J., SHOLTO-DOUGLAS, C. & JACHOWSKI, D.S. (2020b) Context dependency of top-down, bottom-up and density dependent influences on cheetah demography. *Journal of Animal Ecology*, 89, 449–459.
- GIGLIOTTI, L.C., SLOTOW, R., HUNTER, L.T.B., FATTEBERT, J., SHOLTO-DOUGLAS, C. & JACHOWSKI, D.S. (2020a) Habitat complexity and lifetime predation risk influence mesopredator survival in a multi-predator system. *Scientific Reports*, 10, 17841.
- GUSTAFSON, K.D., VICKERS, T.W., BOYCE, W.M. & ERNEST, H.B. (2017) A single migrant enhances the genetic diversity of an inbred puma population. *Royal Society Open Science*, 4, 170115.
- HAYWARD, M.W., ADENDORFF, J., O'BRIEN, J., SHOLTO-DOUGLAS, A., BISSETT, C., MOOLMAN, L.C. et al. (2007a) The reintroduction of large carnivores to the Eastern Cape, South Africa: an assessment. *Oryx*, 41, 205–214.
- HAYWARD, M.W., ADENDORFF, J., O'BRIEN, J., SHOLTO-DOUGLAS, A., BISSETT, C., MOOLMAN, L.C. et al. (2007b) Practical considerations for the reintroduction of large, terrestrial, mammalian predators based on reintroductions to South Africa's Eastern Cape Province. *The Open Conservation Biology Journal*, 1, 1–11.
- HOVESTADT, T. & POETHKE, H.J. (2005) Dispersal and establishment: spatial patterns and species-area relationships. *Diversity and Distributions*, 11, 333–340.
- HUNTER, L.T.B. (1998) Early Post-Release Movements and Behaviour of Reintroduced Cheetahs and Lions, and Technical Considerations in Large Carnivore Restoration. Proceedings from the Wildlife Group of the South African Veterinary Association, Onderstepoort, South Africa.
- IUCN (1998) Guidelines for Reintroductions. Prepared by the IUCN/ SSC Re-introduction Specialist Group, IUCN, Glad, Switzerland and Cambridge, UK.
- LAURENSON, M.K. & CARO, T.M. (1994) Monitoring the effects of non-trivial handling in free-living cheetahs. *Animal Behaviour*, 47, 547–557.
- MARNEWICK, K., HAYWARD, M.W., CILLIERS, D. & SOMERS, M.J. (2009) Survival of cheetahs relocated from ranchland to fenced protected areas in South Africa. In *Reintroduction of Top-Order Predators* (eds M.W. Hayward & M.J. Somers), pp. 282–306. Blackwell Publishing, Hoboken, USA.
- MELZHEIMER, J., STREIF, A., WASIOLKA, B., FISCHER, M., THALWITZER, S., HEINRICH, K.S. et al. (2018) Queuing, takeovers, and becoming a fat cat: long-term data reveal two distinct male spatial tactics at different life-history stages in Namibian cheetahs. *Ecosphere*, 9, e02308.

- Naude, V.N., Balme, G.A., O'Riain, J., Hunter, L.T.B., Fattebert, J., Dickerson, T. & Bishop, J.M. (2020) Unsustainable anthropogenic mortality disrupts natal dispersal and promotes inbreeding in leopards. *Ecology and Evolution*, 10, 3605–3619.
- Packer, C., Loveridge, A., Canney, S., Caro, T., Garnett, S.T., Pfeifer, M. et al. (2013) Conserving large carnivores: dollars and fence. *Ecology Letters*, 15, 635–641.
- POWER, J.R., VAN DER MERWE, V., PAGE-NICHOLSON, S., BOTHA, M.W., DELL, S. & NEL, P. (2019) A note on the reestablishment of the cheetah population in the Pilanesberg National Park, South Africa. *African Journal of Wildlife Research*, 49, 12–15.
- Purchase, G. & Purchase, D. (2007) The status of cheetah in Malawi. *CAT News Special Issue*, 3, 43.
- Purchase, G. & Vhurumuku, G. (2005) Evaluation of a Wild-Wild Translocation of Cheetah (Acinonyx jubatus) from Private Land to Matusadona National Park, Zimbabwe (1994–2005). Unpublished report. Zambezi Society, Harare, Zimbabwe.
- R CORE TEAM (2018) R: A Language and Environment for Statistical Computing, Version 3.5.1. R Foundation for Statistical Computing, Vienna, Austria. R-project.org [accessed 13 September 2018].
- RIPPLE, W.J., ESTES, J.A., BESCHTA, R.L., WILMERS, C.C., RITCHIE, E.G., HEBBLEWHITE, M. et al. (2014) Status and ecological effects of the world's largest carnivores. *Science*, 343, 151–174.
- ROSTRO-GARCIA, S., KAMLER, J.F. & HUNTER, L.T.B. (2015) To kill, stay or flee: the effects of lions and landscape factors on habitat and kill site selection of cheetahs in South Africa. *PLOS ONE*, 10, e0117743.
- SARKAR, M.S., RAMESH, K., JOHNSON, J.A., SEN, S., NIGAM, P., GUPTA, S.K. et al. (2016) Movement and home range characteristics of reintroduced tiger (*Panthera tigris*) population in Panna Tiger Reserve, central India. *European Journal of Wildlife Research*, 62, 537–547.
- SEDDON, P.J., SOORAE, P.S. & LAUNAY, F. (2005) Taxonomic bias in reintroduction projects. *Animal Conservation*, 8, 51–58.
- STAMPS, J.A. & SWAISGOOD, R.R. (2007) Someplace like home: experience, habitat selection and conservation biology. *Applied Animal Behaviour Science*, 102, 392–409.
- Weise, F.J., Lemeris, Jr., J.R., Munro, S., Bowden, A., Venter, C., Van Vuuren, M. & van Vuuren, R.J. (2015a) Cheetahs (*Acinonyx jubatus*) running the gauntlet: an evaluation of translocations into free-range environments in Namibia. *PeerJ*, 3, e1346.
- Weise, F.J., Lemeris, Jr., J.R., Stratford, K.J., van Vuuren, R.J., Munro, S.J., Crawford, S.J. et al. (2015b) A home away from home: insights from successful leopard (*Panthera pardus*) translocations. *Biodiversity Conservation*, 24, 1755–1774.
- YIU, S.-W., KEITH, M., KARCZMARSKI, L. & PARRINI, F. (2015) Early post-release movement of reintroduced lions (*Panthera leo*) in Dinokeng Game Reserve, Gauteng, South Africa. *European Journal of Wildlife Research*, 61, 861–870.